Hidden Valley Elementary School

2023-2024 SCHOOL PERFORMANCE PLAN



Student Success Goal

By June 2024, Hidden Valley ES will increase overall student performance in English Language Arts and Math by 5 percentage points by the administration of the 2023-2024 Smarter Balanced test. English Language Arts will increase to 58% and Math will increase to 51%.

To support students to achieve this goal:

- 1. Students will receive login information for Clever.
- 2. Students complete at least 35-50 minutes per week/subject on personal learning path in iReady. Teachers teach students at each student's instructional level based upon student data.
- 3. Administration will monitor teacher and student progress through daily walkthroughs providing specific feedback regarding high yield teaching strategies.
- 4. Grade level Professional Learning Communities meet weekly with administration and coaches to review common assessments and learning path growth and reporting. Teams will determine appropriate interventions for students in need of remediation.

Student, Staff, and Family Partnerships Goal

By June 2024, chronic absenteeism rate will be reduced by 5%, from 22% to 17%. (Our chronic absenteeism percentage prior to COVID).

To support students and families to achieve this goal, we will:

- 1. The counselor and secretary will run weekly attendance reports.
- 2. The counselor and secretary communicate with the office staff to mail attendance letters.
- 3. Weekly meeting between counselor and principal to analyze attendance reports.
- 4. Positive Behavioral Interventions and Supports school-wide incentive created.

Resources for Parents and Families

Quick Tips for Parents and Families

Get involved! Contact Kathy Young for information about volunteering with our school.

Stay connected! Let the front office know if your phone number, email, or home address has changed.

Know your child's teachers! We are here to support your child's learning journey.

Resource Links

Infinite Campus Parent Portal

See your child's grades, assignments, attendance information and important updates

www.washoeschools.net/ICparent

Family Resource Centers

Basic needs assistance, resource referrals, and help with accessing services like SNAP

www.washoeschools.net/FRC

Care Solace

Free and confidential help to access mental health care providers in your community

www.washoeschools.net/Care

Hidden Valley Elementary

2022-2023



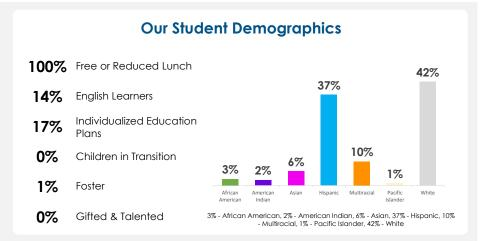
OUR WCSD PROMISE

We will know every student by NAME, STRENGTH AND NEED so they graduate prepared for the future they choose and we will deliver on this promise in partnership with our FAMILIES and COMMUNITY.



Total Enrollment

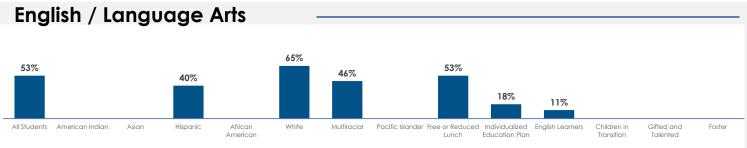
226



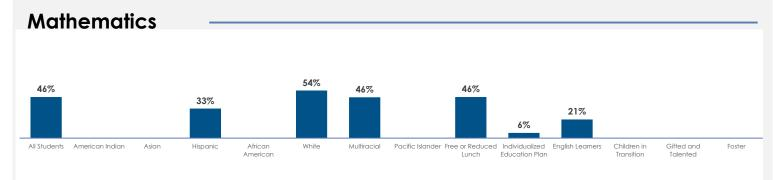


Smarter Balanced Assessment Percent Achieving 'At or Above' Standard





English / Language Arts: Percentage achieving "At or Above" standard (2022-2023): 53% - All Students, * - American Indian, * - Asian, 40% - Hispanic, * - African American, 65% - White, 46% - Multiracial, * - Pacific Islander, 53% - Free or Reduced Lunch, 18% - Individualized Education Plan, 11% - English Learners, * - Children in Transition, * - Gifted and Talented, * - Foster



Mathematics: Percentage achieving "At or Above" standard (2022-2023): 46% - All Students, * - American Indian, * - Asian, 33% - Hispanic, * - African American, 54% - White, 46% - Multiracial, * - Pacific Islander, 46% - Free or Reduced Lunch, 6% - Individualized Education Plan, 21% - English Learners, * - Children in Transition, * - Gifted and Talented, * - Foster



18%

Percentage of students achieving 'At or Above' Standard



22%

Percentage of students missing 10% or more of school days

Scan to see more data!



^{*} Data are intentionally left blank when the student population that makes up the data point are less than 10 (N < 10).